

91811132 200805

KENLY 28 (300x230)

Wall 2



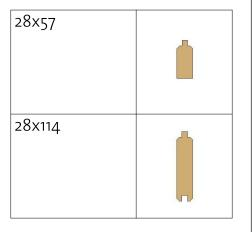
Wall 2			
			Cut
Mark	Profile	Count	Length

2BL-1	28x57	1	3200
2LG-1*	28x114	1	843
2LG-2*	28x114	1	1618
2LG-3*	28x114	1	2524
2LG-4	28x114	17	3200
2LG-5*	28x114	1	3200

*Gable-delivered premounted

	2 LG-1
	2LG-2
	2LG-3
	2LG-5
	2LG-4
	216-4
	2LG-4
	2LG-4
	2 G-4
	216-4
	2LG-4
	2LG-4
	2LG-4
	2LG-4
	216-4
≻-0	2 ² BL-1

Log Profile Wall 2	
Profile	Profile



KENLY 28 (300x230)

Wall A



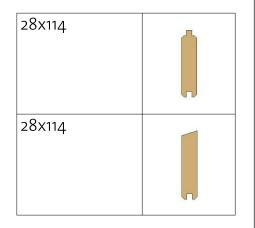
Wall A			
			Cut
Mark	Profile	Count	Length

ALG-1	28x114	15	2500
ALG-2	28x114	1	2675
ALG-3	28x114	1	2850
ATL-1	28x114	1	3150

A	ΤI	L-1

	ALG-3	
	ALG-2	O
∫_∩	A LG-1	O
	A LG-1	O
	A LG-1	O
	A LG-1	
	A LG-1	0
	A LG-1	0
200 175 175 X X X	2500	, .

Log Profile	Wall A
Profile Profile	



KENLY 28 (300x230)


Wall B



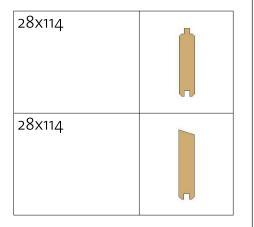
Wall B			
			Cut
Mark	Profile	Count	Length

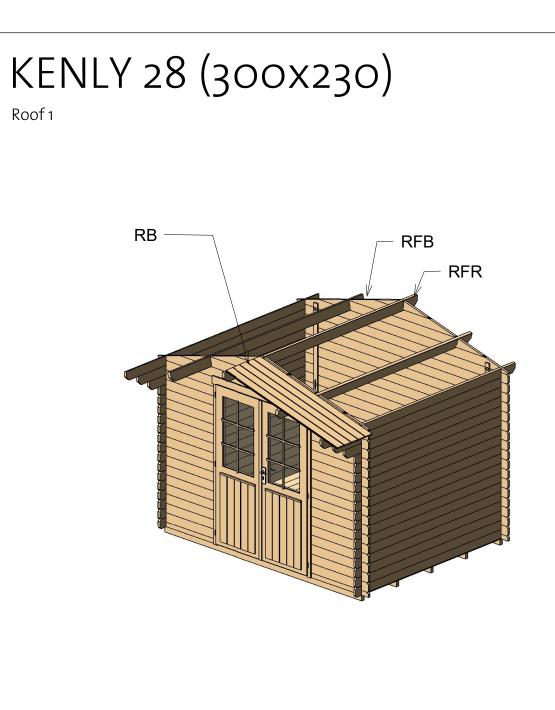
BLG-1	28x114	15	2500
BLG-2	28x114	1	2675
BLG-3	28x114	1	2850
BTL-1	28x114	1	3150

B TL-1

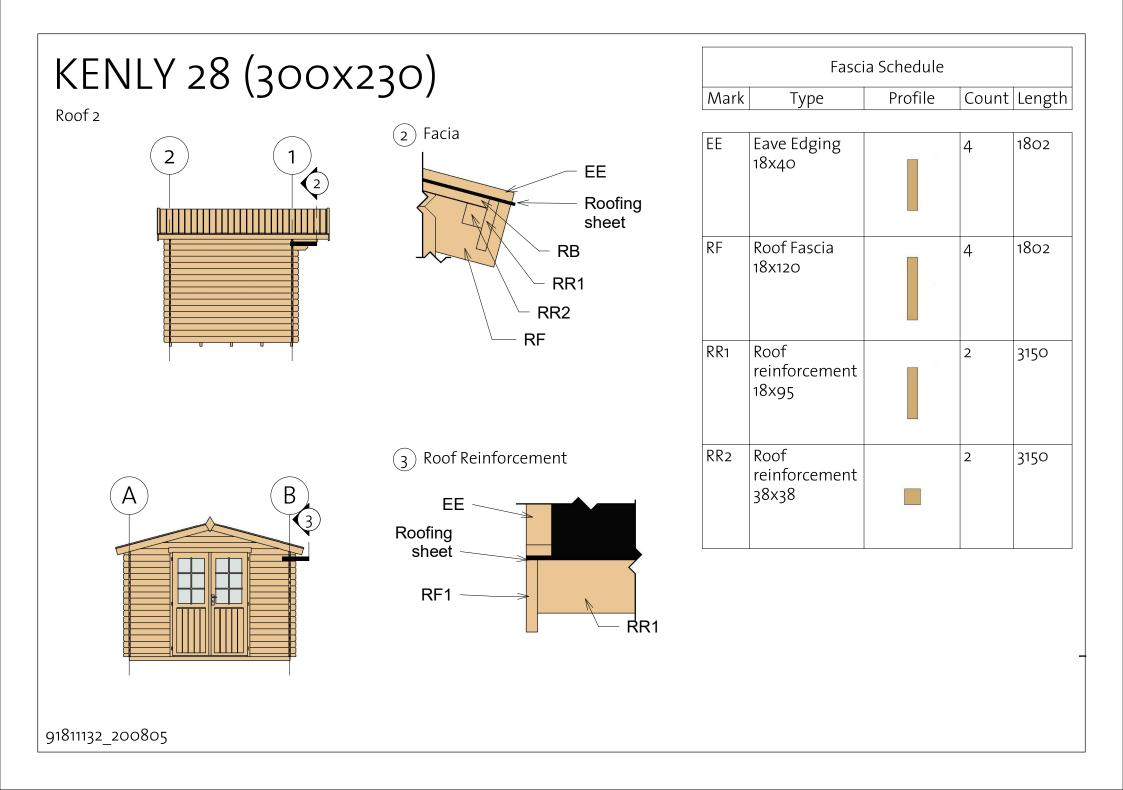


Log Profile Wall B	
Profile	Profile





Mark	Туре	Profile	Count	Length
			1	
RFB	Beam 40x120		2	3150
RFR	Beam 40x120		1	3150
Roof				
Mark	Туре	Profile	Count	Length
RB	17/114		-9	1757
ND	17x114		58	1757



KENLY 28 (300x230)

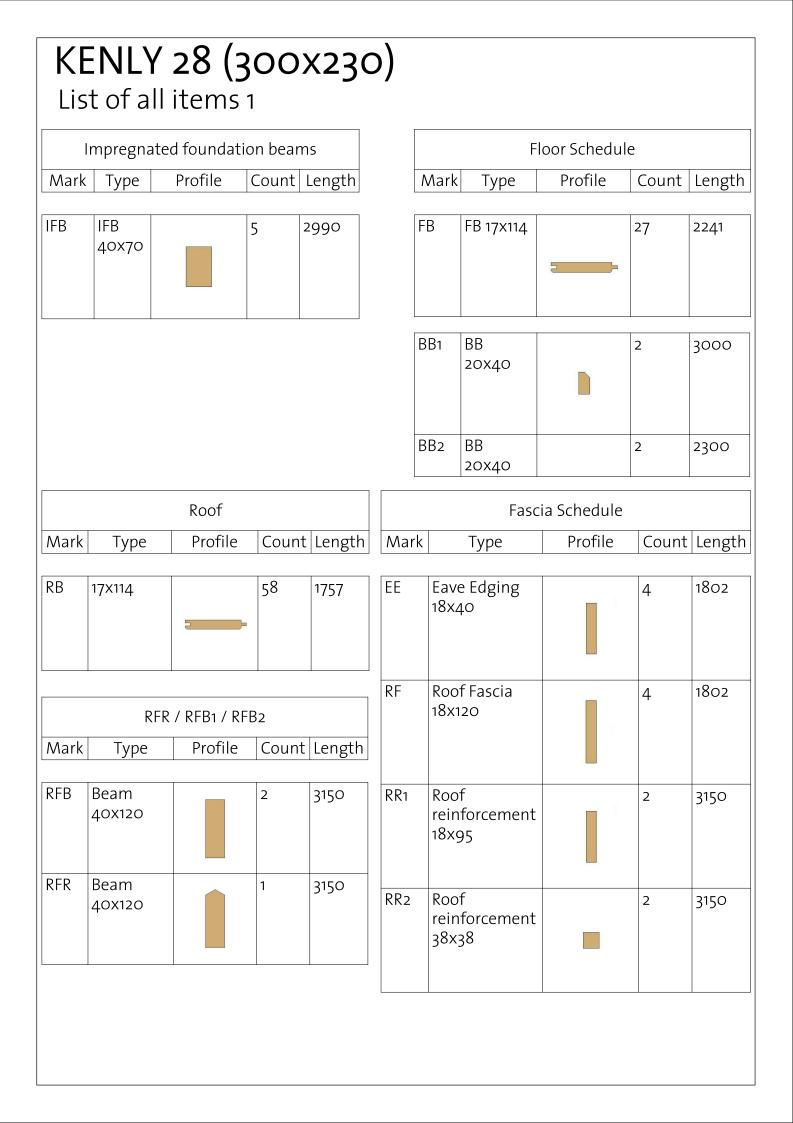
Extras



Door S	Schedule		
Туре	Width	Height	Count
Basic double door 1 right	1425	1955	1
Door Crossbar 6			2
	Type Basic double door 1 right Door	Type Width Basic double 1425 door 1 right	Basic double 1425 1955 door 1 right

Туре	Count	length
Windboard	Δ	2200
18x40	4	2200

Fa	isteners/Extras			
	Туре	Count		
Hitblock	300-400 mm			
Screws	5,0 x 70	10		
Bolts	M8 x 60	12		
Screws	6,0 x 140	30		
Nails	1,4 X 40	30	Family	Count
Screws	4,0 X 40	70		
Screws	4,0 x 50	340	Romb	2



KENLY 28 (300x230) List of all items 2

	Wall 1				W	all 2	
Mark	Profile	Count	Cut Length	Mark	Profile	Count	Cut Length
	•					•	
1BL-1	28x57	2	880	2BL-1	28x57	1	3200
1LG-1*	28x114	1	843	2LG-1*	28x114	1	843
1LG-2*	28x114	1	1618	2LG-2*	28x114	1	1618
1LG-3*	28x114	1	2524	2LG-3*	28x114	1	2524
1LG-4	28x114	34	880	2LG-4	28x114	17	3200
1LG-5*	28x114	1	3200	2LG-5*	28x114	1	3200
					*Gable_d	lelivered r	remounted

Gable-delivered premounted

Wall A				
			Cut	
Mark	Profile	Count	Length	

Wall B					
			Cut		
Mark	Profile	Count	Length		

ALG-1	28x114	15	2500
ALG-2	28x114	1	2675
ALG-3	28x114	1	2850
ATL-1	28x114	1	3150

BLG-1	28x114	15	2500
BLG-2	28x114	1	2675
BLG-3	28x114	1	2850
BTL-1	28x114	1	3150

L	og Profiles	
Profil	е	Profile

28x57	
28x114	

	Log Profile	es
	Profile	Profile
28x114		